

Double Acting Traffic Doors,
Divider Curtains, Strip Doors
Dock Seals & More









Serving the Food Processing, Restaurant, Retail, Industrial, Cold Storage and Material Handling Industries.

RIGID

GS or V-CAM TYPE HINGES



Model 5000 Thickness .063 Aluminum Sheet Light Duty



Model 6000 Thickness 1/4" ABS Plastic Medium Duty



Model 7000 Thickness 1/2" High Density Polyethylene Medium Duty





Model 8000
Thickness 1 3/4"
Structural PVC Frame
High Impact Plastic Facing
Light Duty Motorized Traffic



Model 9000 Thickness 1" High Impact Plastic Facing Heavy Duty



Model 9000HPL
Thickness 1"
High Pressure Laminate
Medium Duty




Model 9000SS
Thickness 1"
Stainless Steel
Medium Duty



Model 9000 ALC
Thickness 1"
Aluminum with Stainless Steel
Medium Duty


FLEXIBLE

TOP MOUNTED GRAVITY ACTIVATED STAINLESS STEEL HINGES



MODEL 500: 1 Ply Vinyl Coated Nylon 12" High Impact Plates Light Duty

MODEL 1000:2 Ply Vinyl Coated Nylon 12" High Impact Plates Medium Duty



MODEL 750: 1 Ply Vinyl Coated Nylon 48" High Impact Plates Medium Duty

MODEL 1500:2 Ply Vinyl Coated Nylon 48" High Impact Plates Heavy Duty



MODEL 1100 2 Ply Textured PVC Medium Duty



MODEL 1200 2 Ply Belting Material Heavy Duty



MODEL 2000 1 Ply .080 or .120 Clear PVC Light Duty



MODEL 2200 .160 Clear PVC 48" High Impact Plates Medium Duty



MODEL 2400 High Visibility .275 Clear PVC 2400 LT - Low Temperature Medium Duty



MODEL 2600
High Visibility .375 Clear PVC
Optional Abuse Plates
2600 LT - Low Temperature
Heavy Duty

BLAST CELL DOORS

Manually operated closure for loading and unloading blast cells. Composed of durable vinyl material. Insulated with special bubble foil. Very efficient, easy to operate and maintain.



DOCK SEALS

Composed of vinyl covered foam pads. Creates positive seal at the loading dock during material handling. Reduces the escape of heated or cooled air.




STRIP DOORS

PVC strip doors that come in a variety of different materials and thicknesses suited to your needs.



INDUSTRIAL CURTAINS

Create room dividers and temporary walls that allow mobility while avoiding the cost of permanent walls.



DOOR JAMBS STRUCTURAL STEEL TUBING

Frames are 3 piece with brackets for floor attachment. Pre-drilled and tapped for hardware.

Economical as well as high strength. Available in 2x4, 2x6, 2x8, and 2x10



DOOR JAMBS C-CHANNEL

Frames are 3 piece with brackets for floor attachment. Pre-drilled and tapped for hardware.

Custom fabricated to any wall thickness. Perfect for insulated panel walls.



INSULATED DOORS

Stainless steel and white metal doors for in-plant food processing.



CAFÉ DOORS

Self closing double acting traffic doors, constructed with various materials. Multiple designs and laminates available to suit any need.



National Access Design, LLC is a Woman-owned Business

Traffic Doors • FRP Doors • Cold Storage Doors

Dock Levelers • **Dock Seals**

Air Curtains • Strip Doors • Industrial Curtains

www.nationalaccessdesign.com